

#### Displacement and Returns Update

Returns Working Group, 26 July 2022

### Latest displacement data (APRIL – JUNE 2022)





# Latest displacement data (APRIL – JUNE 2022)





Households 2,191 38 Locations Districts +10,074 returnees since last round ? 1

828,298

#### 4,766,694 Individuals

4% Critical shelters 189,162 Individuals

<1% Private settings 13.878 Individuals

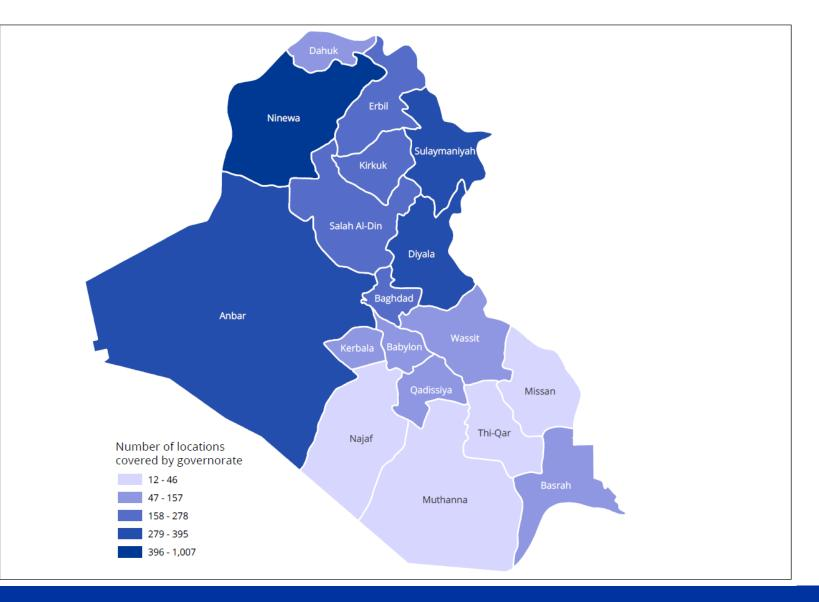


#### Integrated Location Assessment



#### Integrated Location Assessment VII: Coverage

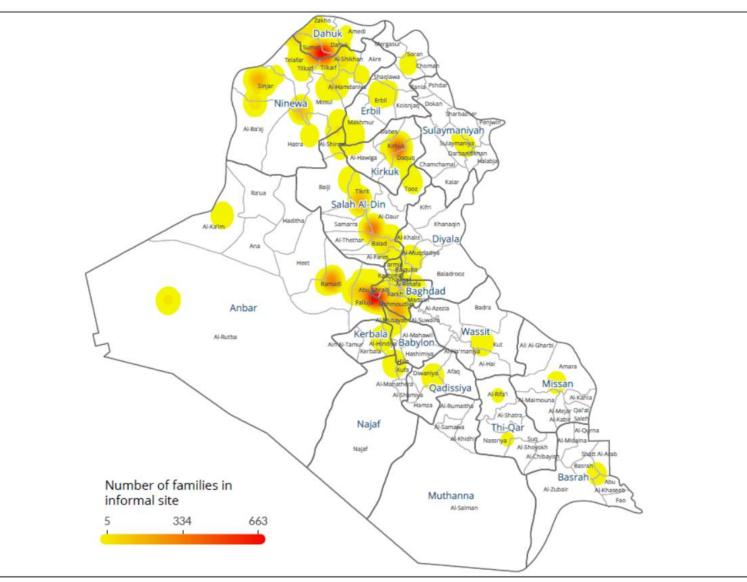
- Number of Assessed Locations : 3,717
  - 1,935 locations with IDP families (vs 2,792 in ML 126)
  - 2,154 location with returnee families (vs 2,191 in ML 126)
  - 420 locations host both returnees and IDPs
  - Difference between ILA and ML is due to excluding locations with fewer than 5 families
- **# of IDPs reached:** 195,793 families, 97% of total
  - Camps are included
- **# of returnees reached**: 827,201 families, 99% of total





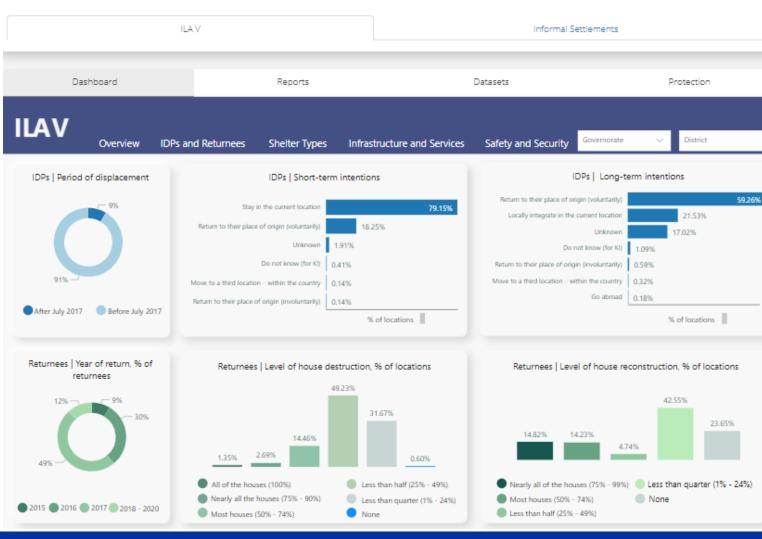
# Informal Sites Assessment: Coverage

- 401 informal sites were identified with 5 or more families
  - 376 sites with IDPs
  - 27 sites with returnees
  - 2 sites are mixed
- Extended informal sites assessment was conducted in 192 sites where 15 or more families resided
  - 185 sites with IDPs
  - 9 sites with returnees
  - 2 sites are mixed



# Integrated Location Assessment VII: Timeline

#### Available at: iraqdtm.iom.int



- Main dataset, main dashboard by end of July
- Informal sites dataset, informal sites dashboard – by end of July
- Protected dataset, protected dashboard early August
- All reports (IDP, returnee and informal sites)
  early October

#### LOCATION ASSESSMENT REPORTS



July 2022